





221-NN-06

1 LIGHT TYPE E27 MAX 105W

Central structure of 3D designed panels in solid brass.

FINISH

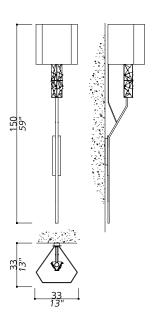
Structure in L_56 (black matte finish); tiles in F_33 (satin nickel finish); details and connection box in F_31 (polished nickel finish).

SHADE DIMENSIONS

W.33 x D.33 x H.32 cm

SHADE FABRIC

TS06 (white chinette) & white pongè plissè



NOTES





221-BB-33

1 LIGHT TYPE E27 MAX 105W

Central structure of 3D designed panels in solid brass.

FINISH

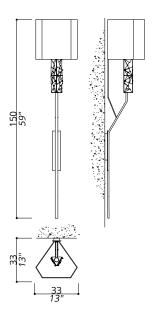
Structure in F_13 (burnished brass finish); tiles in F_12 (brushed&burnished brass); details and connection box in F_10 (natural brass).

SHADE DIMENSIONS

W.33 x D.33 x H.32 cm

SHADE FABRIC

TS33 (pink satin) & beige crepon plissè



NOTES





222-NN-22

2 LIGHTS TYPE E14 MAX 42W

One module composition. Central structure of 3D designed panels in solid brass.

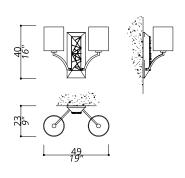
FINISH

Structure in L_57 (white finish); tiles in F_33 (satin nickel finish); details and connection box in F_31 (polished nickel finish).

SHADE DIMENSIONS Ø15 x H.18 cm

SHADE FABRIC TS22 (ivory trevira wave)





NOTES





222-BB-33

2 LIGHTS TYPE E14 MAX 42W

One module composition. Central structure of 3D designed panels in solid brass.

FINISH

Structure in F_13 (burnished brass finish); tiles in F_12 (brushed&burnished brass); details and connection box in F_10 (natural brass).

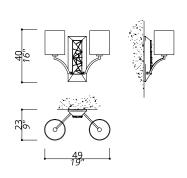
SHADE DIMENSIONS

Ø15 x H.18 cm

SHADE FABRIC

TS33 (pink satin)





NOTES







223-GJ-33

6 LIGHTS TYPE E14 MAX 42W

Three modules composition. Central structure of 3D designed panels in solid brass.

FINISH

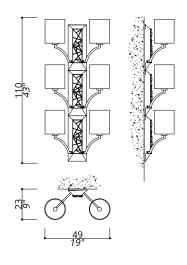
Structure in L_55 (beige finish); tiles in F_15 (satin gold finish); details and connection box in F_14 (polished gold finish).

SHADE DIMENSIONS

Ø15 x H.18 cm

SHADE FABRIC

TS33 (pink satin)



NOTES